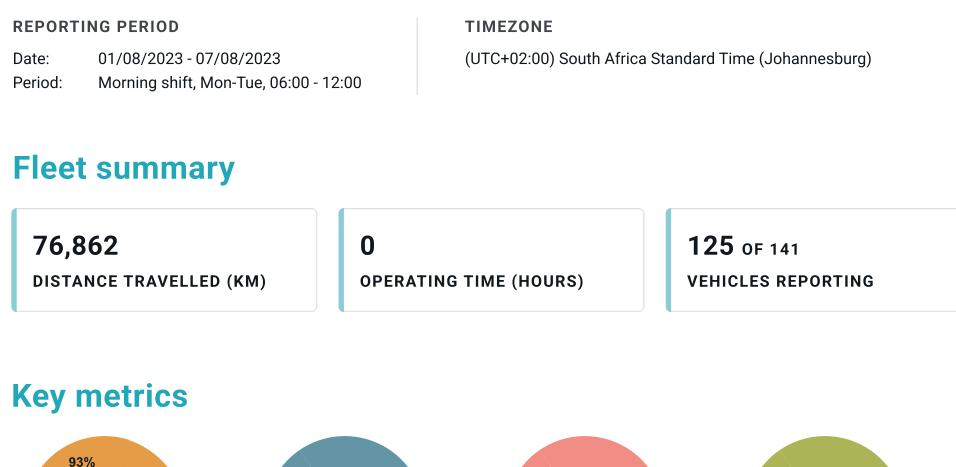
WEEKLY DIGEST

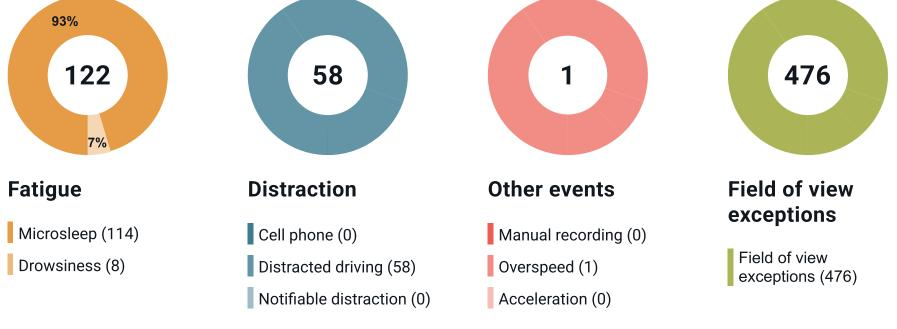
Seeing Machines Fleet A

Data export

To view the full events and trips data, navigate to Guardian Live by clicking the 'Data export' button.

DATA EXPORT





Fatigue intervention plan

Number of calls and emails.

Total number 56

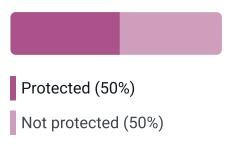
Calls (33)

Emails (23)

System performance

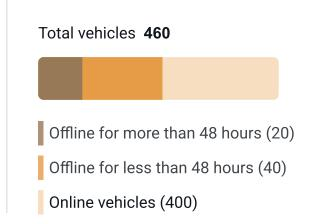
Percentage of operating time your drivers were not protected, because the driver-facing camera was impaired.

Total hours 348



Vehicles not reporting

Number of online and offline vehicles.



Top 5 overview

Most fatigue events

Top 5 vehicles with most fatigue events in the reporting period.

☑ <u>View all in Guardian Live</u>

Vehicle	Driver	Total no. of events	Total operating hours	Total distance travelled (km)
H 193506	RAYMOND, Holt (004087)	14	11:47	300
H 193506	JAKE, Peralta (004087)	13	09:42	300
A-P1002260-S00026271	CLAIRE, Smit (004087)	11	10:48	300
EWR641/852	JAROD, Speilberg (004087)	9	10:57	300
OTC1 NSZ859	LOHAN, Lindsay (004087)	б	06:09	300

Most distraction events

View all in Guardian Live

Top 5 vehicles with most distraction events in the reporting period.

Vehicle	Driver	Total no. of events	Total operating hours	Total distance travelled (km)
H 193506	RAYMOND, Holt (004087)	14	11:47	300
H 193506	JAKE, Peralta (004087)	13	09:42	300
A-P1002260-S00026271	CLAIRE, Smit (004087)	11	10:48	300
EWR641/852	JAROD, Speilberg (004087)	9	10:57	300

OTC1 NSZ859	LOHAN, Lindsay (004087)	6	06:09	300



© 2023 Seeing Machines